N:\SolidWorks\Customer\CP2623-1cd.slddrw

INSTALLATION DRAWING

R10.2

28

If this document is printed in hardcopy, it is for information use only and therefore is not subject to updating controls. Always refer to viewer for latest issue.

Ø37.00

30.80

2 HOLES

 $\phi_{8.69}^{8.81}\,\text{THRO'}$



THIS DRAWING IS CONFIDENTIAL AND IS SUPPLIED ON THE EXPRESS CONDITION THAT IT SHALL NOT BE LOANED OR COPIED OR DISCLOSED TO ANY OTHER PERSON OR USED FOR ANY OTHER PURPOSE WITHOUT THE WRITTEN CONSENT OF AP RACING LTD.

0 RACING

© AP Racing Ltd. 2005

AP Racing Wheler Road Coventry CV3 4LB

Tel: +44 024 7663 9595 Fax: +44 024 7663 9559 e-mail: sales@apracing.co.uk Web site:http://www.apracing.com

sue		Alterations	ne	nitials
).	Date & No.	Particulars	Zo	Init
1	26/04/13 B6317	FIRST ISSUE		SAT
2	24/02/15 B7242	BOOT DIA'S Ø29.50 & Ø31.00 ADDED. DRAWING -1CD, PREVIOUSLY	10D 4B	SAT

DETAILED CAST BODIES. -77CD FOR FORGED BODIES RENUMBERED TO REPLACE SHEET 1 EXPANDED OVER 3 PAGES TO MAKE BODY & BOOT SIZE COMBINATIONS ACROSS CYL RANGE MORE CLEAR

70.6 45.00 MIN THR'D DIM 36.6 -IMPORTANT FITTING OF NUT OR **CLEVIS TO FULL EXTENT OF THREAD** MAY RESTRICT PISTON TRAVEL 50 26. 4.00° PUSHROD ANGULARITY **INLET ADAPTOR** NOT TO EXCEED 4° INC

GENERAL DESCRIPTION: LIGHT WEIGHT MASTER CYLINDER FOR USE IN ALL CAR APPLICATIONS. CP2623 MASTER CYLINDER IS SUPPLIED WITH 7/16" THREADED INLET

.260g (0.573Lb) FULL STROKE25.4 (1.0") TRAVEL TO CUT-OFF

..0.68 TO 1.09 SHORT..... (0.027" TO 0.043") .ALUMINIUM ALLÓY **BODY MATERIAL** TYPICAL APPLICATIONS......FOR USE IN ALL CARS

(15/16")

Ø25.4

(1.0")

2

CP2623-96

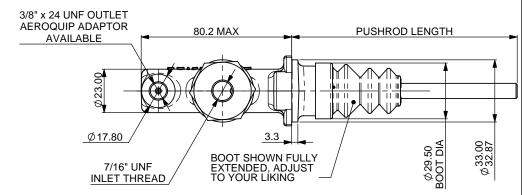
SEE SHEET 4 FOR PUSHROD DETAILS AND INLET OPTIONS

AVAILABLE SIZES OF CYLINDER						
PART NUMBER	BORE SIZE	SHEET No.	TIE WRAP	REPAIR KIT		
CP2623-88	Ø14	SHEET 1	BLACK & ORANGE	CP2623-88RK		
CP2623-89	Ø15		BLACK & RED	CP2623-89RK		
CP2623-90	Ø15.9 (5/8")		BLACK	CP2623-90RK		
CP2623-905	Ø16.8		BLACK & YELLOW	CP2623-905RK		
CP2623-91	Ø17.8 (0.70")		BLUE	CP2623-91RK		
CP2623-92	Ø19.1 (3/4")		GREEN	CP2623-92RK		
CP2623-93	Ø20.6 (13/16")	SHEET 2	ORANGE	CP2623-93RK		
CP2623-94	Ø22.2 (7/8")		RED	CP2623-94RK		
CP2623-95	Ø23.8 (15/16")		WHITE	CP2623-95RK		

SHEET 3

YELLOW

CP2623-96RK



9.5

WHEN ORDERING PLEASE STATE PUSHROD TYPE AND LENGTH REQUIRED. ALSO SPECIFY WHICH TYPE OF INLET IS REQUIRED, e.g. CP2623-90PRT088 CP2623-90PRT115 CP2623-90PRT160 AP RACING TECHNICAL SECTION WILL BE PLEASED TO ADVISE ON THE MOST SUITABLE EQUIPMENT FOR ANY APPLICATION.

SCALE 1:1 SHEET 1 OF 4 DRAWN Steve Thomas

APPROVED DERIVED FROM TITLE

EXTRA SHORT MASTER CYLINDER

DRG NO. CP2623-1CD

Last Saved: sthomas on 15 April 2016 09:07:41 N:\SolidWorks\Customer\CP2623-1cd.slddrw

79.72

INSTALLATION **DRAWING**

If this document is printed in hardcopy, it is for information use only and therefore is not subject to updating controls. Always refer to viewer for latest issue.

> 3/8" x 24 UNF OUTLET AEROQUIP ADATOR

> > AVAILABLE



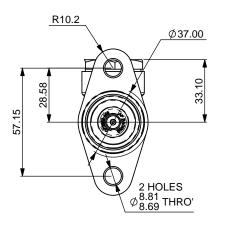
THIS DRAWING IS CONFIDENTIAL AND IS SUPPLIED ON THE EXPRESS CONDITION THAT IT SHALL NOT BE LOANED OR COPIED OR DISCLOSED TO ANY OTHER PERSON OR USED FOR ANY OTHER PURPOSE WITHOUT THE WRITTEN CONSENT OF AP RACING LTD.

(A)

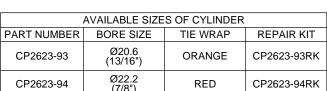
AP Racing Wheler Road Coventry CV3 4LB

HUUMG -	Tel: +44 024 7663 9595 Fax: +44 024 7663 9559
	e-mail: sales@apracing.co.uk
P Racing Ltd. 2015	Web site:http://www.apracing.c

	©.	AP Racing Ltd.	. 2015 Web site:http://wv	Web site:http://www.a	
	Issue		Alterations		
		Date & No.	Particulars		
-					
-	1				



70.57 47.00 MIN THR'D DIM 37.70 -IMPORTANT FITTING OF NUT OR **CLEVIS TO FULL** EXTENT OF THREAD MAY RESTRICT PISTON TRAVEL **PUSHROD ANGULARITY** NOT TO EXCEED 4.00° INC INLET ADAPTOR-10.00



(7/8")

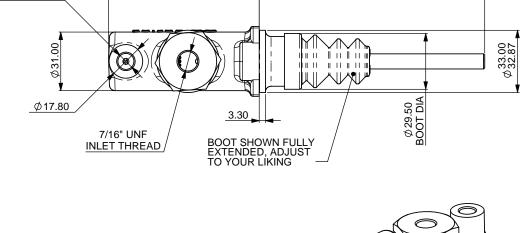
GENERAL DESCRIPTION: LIGHT WEIGHT MASTER CYLINDER FOR USE IN ALL CAR APPLICATIONS. CP2623 MASTER CYLINDER IS SUPPLIED WITH 7/16" THREADED INLET

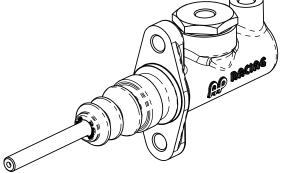
WEIGHT	300g (0.661Lb)
FULL STROKE	
TRAVEL TO CUT-OFF	,
SHORT	0.68 TO 1.09
	(0.027" TO 0.043")
BODY MATERIAL	ÀLUMINIUM ALLÓY
TVDICAL ADDITICATIONS	FOR LISE IN ALL CARS

SEE SHEET 4 FOR PUSHROD DETAILS AND INLET OPTIONS

ORDERING: WHEN ORDERING PLEASE STATE PUSHROD TYPE
AND LENGTH REQUIRED. ALSO SPECIFY
WHICH TYPE OF INLET IS REQUIRED, e.g.
CP2623-90PRT088
CP2623-90PRT115 CP2623-90PRT160

AP RACING TECHNICAL SECTION WILL BE PLEASED TO ADVISE ON THE MOST SUITABLE EQUIPMENT FOR ANY APPLICATION.





PUSHROD LENGTH

SHEET 2 OF 4 SCALE 1:1 DRAWN Steve Thomas APPROVED

DERIVED FROM TITLE

EXTRA SHORT MASTER CYLINDER

DRG NO.

CP2623-1CD

N:\SolidWorks\Customer\CP2623-1cd.slddrw

INSTALLATION DRAWING

If this document is printed in hardcopy, it is for information use only and therefore is not subject to updating controls. Always refer to viewer for latest issue.



THIS DRAWING IS CONFIDENTIAL AND IS SUPPLIED ON THE EXPRESS CONDITION THAT IT SHALL NOT BE LOANED OR COPIED OR DISCLOSED TO ANY OTHER PERSON OR USED FOR ANY OTHER PURPOSE WITHOUT THE WRITTEN CONSENT OF AP RACING LTD.

47.00

70.3

RACING

Date & No.

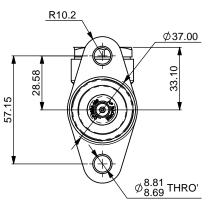
AP Racing Wheler Road Coventry CV3 4LB

Last Saved: sthomas on 15 April 2016 09:07:41

Tel: +44 024 7663 9595 Fax: +44 024 7663 9559 e-mail: sales@apracing.co.uk

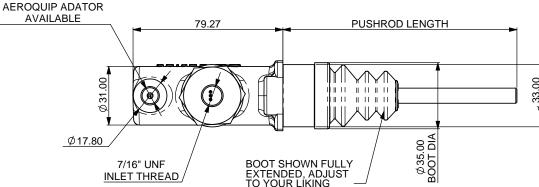
© AP Racing Ltd. 2015 Web site:http://www.apracing.com Alterations

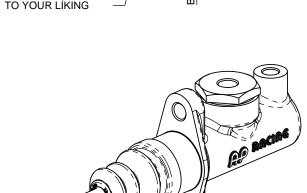
Particulars



37.00	
33.10	
THRO'	

	37.4	MIN THR'D DIM	IMPORTANT
		_	FITTING OF NUT OR CLEVIS TO FULL EXTENT OF THREAD MAY RESTRICT PISTON TRAVEL
29.20			PUSHROD ANGULARITY
INLET ADAP	PTOR—	_	NOT TO EXCEED 4.00° INC
3/8" x 24 UNF OUTLET AEROQUIP ADATOR	10.00		





	33.00 \$2.87
SHOWN FULLY SHOWN FULLY SHOWN FULLY SHOWN FULLY SHOWN	

AVAILABLE SIZES OF CYLINDER					
PART NUMBER	BORE SIZE	TIE WRAP	REPAIR KIT		
CP2623-95	Ø23.8 (15/16")	WHITE	CP2623-95RK		
CP2623-96	Ø25.4 (1.0")	YELLOW	CP2623-96RK		

GENERAL DESCRIPTION: LIGHT WEIGHT MASTER CYLINDER FOR USE IN ALL CAR APPLICATIONS. CP2623 MASTER CYLINDER IS SUPPLIED WITH 7/16" THREADED INLET

	0.40 (0.77011)
WEIGHT	
FULL STROKE	25.4 (1.0")
TRAVEL TO CUT-OFF	,
SHORT	0.68 TO 1.09
	(0.027" TO 0.043")
BODY MATERIAL	ALLIMINILIM ALLÓY

TYPICAL APPLICATIONS.....FOR USE IN ALL CARS

SEE SHEET 4 FOR PUSHROD DETAILS AND INLET OPTIONS

ORDERING:

WHEN ORDERING PLEASE STATE PUSHROD TYPE AND LENGTH REQUIRED. ALSO SPECIFY WHICH TYPE OF INLET IS REQUIRED, e.g. CP2623-90PRT088 CP2623-90PRT115 CP2623-90PRT160

AP RACING TECHNICAL SECTION WILL BE PLEASED TO ADVISE ON THE MOST SUITABLE EQUIPMENT FOR ANY APPLICATION.

SHEET 3 OF 4 SCALE 1:1 DRAWN Steve Thomas APPROVED DERIVED FROM

TITLE EXTRA SHORT MASTER CYLINDER

DRG NO.

CP2623-1CD

If this document is printed in hardcopy, it is for information use only and therefore is not subject to updating controls. Always refer to viewer for latest issue.



THIS DRAWING IS CONFIDENTIAL AND IS SUPPLIED ON THE EXPRESS CONDITION THAT IT SHALL NOT BE LOANED OR COPIED OR DISCLOSED TO ANY OTHER PERSON OR USED FOR ANY OTHER PURPOSE WITHOUT THE WRITTEN CONSENT OF AP RACING LTD.

0 RACING

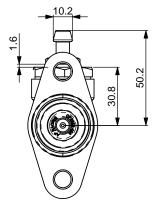
© AP Racing Ltd. 2005

AP Racing Wheler Road Coventry CV3 4LB

Tel: +44 024 7663 9595 Fax: +44 024 7663 9559 e-mail: sales@apracing.co.uk

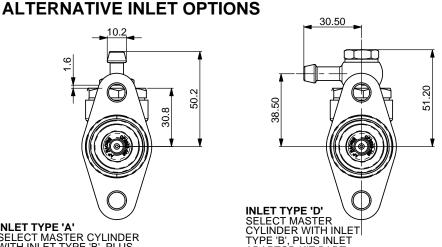
Web site:http://www.apracing.com

sue	Alterations				
ο.	Date & No.	Particulars	Zo		
		SEE SHEET 1 FOR DETAILS			

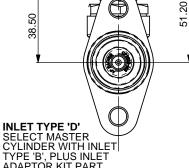


INLET TYPE 'A' SELECT MASTER CYLINDER WITH INLET TYPE 'B', PLUS INLET ADAPTOR KIT PART NUMBER CP2623-30

DIA 'E'



ADAPTOR KIT PART **NUMBER CP2623-41**



PUSHRODS ARE AVAILABLE IN THE FOLLOWING LENGTHS: 88mm (3.46"), 115mm (4.53") AND 160mm (6.3"). NON-STANDARD LENGTHS AVAILABLE ON REQUEST.

CAPTIVE PUSHROD TYPES:

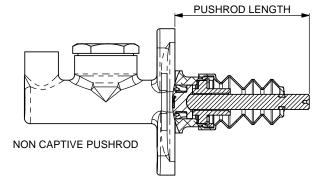
CAPTIVE PUSHROD

PRT - PUSH ROD THREADED 5/16" UNF PRM - PUSH ROD THREADED M8 x 1.25 PUSHROD LENGTHS ARE MEASURED FROM THE MOUNTING FLANGE.

PUSHROD LENGTH

IMPORTANT NOTE: CP2623 MASTER CYLINDER IS INDIVIDUALLY SHIMMED DURING ASSEMBLY TO MINIMISE FREE PLAY. THEREFORE PUSH RODS SHOULD NOT BE SWITCHED BETWEEN INDIVIDUAL MASTER CYLINDER ASSEMBLIES.

PUSHROD EXTENTIONS THAT GIVE A TOTAL LENGTH OF OVER 200mm ARE NOT RECOMMENDED. IT IS THE CUSTOMERS RESPONSIBILITY TO CHECK SUITABILITY OF PUSHROD AND EXTENTION PIECES TO TAKE APPLIED LOADS.



NON CAPTIVE PUSHRODS: CP2623 MASTER CYLINDER IS AVAILABLE WITH NON CAPTIVE PUSHRODS. THIS ENABLES THE REMOVAL OF THE MASTER CYLINDER WITHOUT NEED TO REMOVE THE PUSHROD FROM THE BRAKE PEDAL OR BALANCE BAR ASSEMBLY. PUSH RODS ARE AVAILABLE IN LENGTHS EQUIVALENT TO THOSE SHOWN ABOVE. PUSHROD TYPES: NCT - NON CAPTIVE PUSHROD THREADED 5/16" UNF

NCM - NON CAPTIVE PUSHROD THREADED M8 x1.25

		→	
	12.00 MIN TO REMOVE CAP		
HEIGHT 'H'	12.00 REMO		INSINFB PTTGFW
<u> </u>			

NLET TYPE 'C' SELECT MASTER CYLINDER WITH NLET TYPE 'B', PLUS RESERVOIR ROM PART NUMBER CHART BELOW.

LEASE NOTE: O FIT CP4709 TYPE RESERVOIRS HE INLET ADAPTOR AND COPPER BASKET ARE TO BE REMOVED. ITTING INSTRUCTIONS SUPPLIED VITH RESERVOIR.

RESERVOIR	HEIGHT 'H'	DIA 'E'	VOLUME
PART No.	mm (in)	mm (in)	cm³ (in³)
CP4709-10	194	51	183
	(7.64")	(2.0")	(11.1)
CP4709-11	144	51	123
	(5.67")	(2.0")	(7.5)
CP4709-12	104	51	75
	(4.09")	(2.0")	(4.5)
CP2293-163	167	89	340
	(6.57")	(3.5")	(20.7)

OTHER RESERVOIR OPTIONS AVAILABLE. SEE AP RACING HYDRAULIC ACTUATION CATALOGUE

SCALE 1:1 SHEET 4 OF 4 DRAWN Steve Thomas APPROVED DERIVED FROM TITLE EXTRA SHORT MASTER CYLINDER DRG NO. CP2623-1CD