Last Saved: chomevard on 18 December 2017 14:10:47 N:\SolidWorks\Customer\CP9093-1CD.slddrw INSTALLATION THIS DRAWING IS CONFIDENTIAL AND IS SUPPLIED ON THE EXPRESS CONDITION THAT IT SHALL NOT BE LOANED OR COPIED OR DISCLOSED TO ANY OTHER PERSON OR USED FOR ANY OTHER PURPOSE WITHOUT THE WRITTEN CONSENT OF AP RACING LTD. If this document is printed in hardcopy, AP Racing it is for information use only and therefore is Wheler Road **DRAWING** Иρ not subject to updating controls. Always Coventry FIRST ANGLE PROJECTION refer to viewer for latest issue. CV3 4LB 163 93.2 RACING Tel: +44 024 7663 9595 Fax: +44 024 7663 9559 **PUSHROD LENGTH** e-mail: sales@apracing.co.uk © AP Racing Ltd. 2016 120 Web site-http://www.apracing.com R9.4 THREAD LENGTH 37.65 Alterations Date & No. **Particulars IMPORTANT** 05/10/16 B7630 01 FIRST ISSUE СН FITTING OF NUT OF CLEVIS TO **FULL EXTENT OF THREAD MAY** 18/12/17 B7801 02 CP9093-905 ADDED СН RESTRICT PISOTN TRAVEL. Ø38.00 DIM 'A' E TABL 8 4.00° PUSHROD ANGULARITY NOT TO EXCEED 4° INC INLET ADAPTER-2 HOLES 8.81 8.69 THRO 9.75 3/8" x 24 UNF OUTLET AEROQUIP ADAPTER GENERAL DESCRIPTION: CENTRE VALVE MASTER CYLINDER FOR USE IN ABS AND HIGH PRESSURE APPLICATIONS. **AVAILABLE** 104.30 **BOOT SHOWN FULLY** EXTENDED, ADJUST TO YOUR LIKING CP9093 MASTER CYLINDERS ARE SUPPLIED WITH 7/16" x 20 UNF THREADED INLETS. AVERAGE WEIGHT........370g
FULL STROKE......30mm
TRAVEL TO CUT-OFF SHORT......0.68-1.09mm **(** (0.027"-0.043")- 11 **THREADS** INLET ..7/16" x 20 UNF OUTLET......3/8" x 24 UNF BODY MATERIAL.....ALUMINIUM ALLOY TYPICAL APLLICATIONS.....ABS Ø 29.50 BOOT DIA 97 7/16" x 20 UNF 9.5 Ø17.80 **INLET THREAD** SEE SHEET 3 FOR PUSHROD DETAILS AND INLET OPTIONS. AVAILABLE SIZES OF CYLINDER **BORE** PART REPAR KIT TIE WRAP DIM 'A' SHEET No. NUMBER SIZE **ORDERING** WHEN ORDERING PLEASE STATE WHICH PUSHROD Ø15.9 CP9093-90 THREAD TYPE YOU REQUIRE, e.g. 25.40 **BLACK** CP7198-90RK (5/8")CP9093-90PRM163 - METRIC - M8x1.25 CP9093-90PRT163 - IMPERIAL - 5/16" UNF BLACK & YELLOW PLEASE ALSO STATE WHICH INLET TYPE YOU CP7198-905RK CP9093-905 Ø16.8 25.9 REQUIRE. AP RACING TECHNICAL SECTION WILL BE PLEASED Ø17.8 CP9093-91 **BLUE** CP7198-91RK 26.4 TO ADVISE ON THE MOST SUITABLE EQUIPMENT (0.70")SHEET 1 FOR ANY APPLICATION Ø19.1 CP9093-92 27.0 **GREEN** CP7198-92RK (3/4") reans Ø20.6 (13/16") SCALE 1:1 SHEET 1 OF 3 CP9093-93 27.8 ORANGE CP7198-93RK DRAWN C Homeyard APPROVED Ø22.2 RED DERIVED FROM CP7198-1CD CP9093-94 28.6 CP7198-94RK (7/8")TITI F Ø23.8 CP9093-95 WHITE 30.0mm STROKE PUSH TYPE 29.4 CP7198-95RK (15/16")SHEET 2 MASTER CYLINDER Ø25.4 CP9093-96 30.2 YELLOW CP7198-96RK (1.0")DRG NO. CP9093-1CD 12

12

## INSTALLATION DRAWING

If this document is printed in hardcopy, it is for information use only and therefore is not subject to updating controls. Always refer to viewer for latest issue.



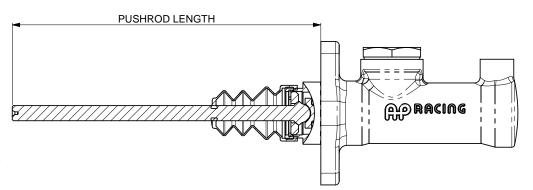
THIS DRAWING IS CONFIDENTIAL AND IS SUPPLIED ON THE EXPRESS CONDITION THAT IT SHALL NOT BE LOANED OR COPIED OR DISCLOSED TO ANY OTHER PERSON OR USED FOR ANY OTHER PURPOSE WITHOUT THE WRITTEN CONSENT OF AP RACING LTD. FIRST ANGLE PROJECTION

## **PUSHROD**

CP9093 MASTER CYLINDERS ARE SUPPLIED WITH A PUSHROD LENGTH OF 163mm. CUSTOMERS SHOULD CUT THE PUSHROD DOWN TO THE REQUIRED SIZE FOR THEIR ASSEMBLY.

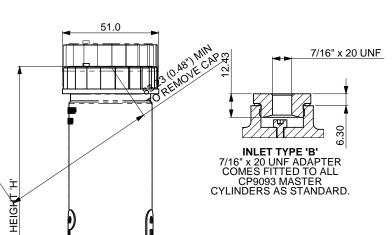
PUSHROD TYPES: PRT - PUSH ROD THREADED 5/16" UNF PRM - PUSH ROD THREADED M8x1.25 PUSHROD LENGTHS ARE MEASURED FROM THE MOUNTING FLANGE AS SHOWN.

PUSHROD EXTENSIONS THAT GIVE A TOTAL LENGTH OF OVER 200mm ARE NOT RECOMMENDED. IT IS THE CUSTOMERS RESPONSIBILITY TO CHECK SUITABILITY OF PUSHROD AND EXTENTION PIECES TO TAKE APPLIED LOADS.



## IMPORTANT NOTE

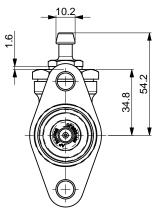
CP9093 MASTER CYLINDERS ARE INDIVIDUALLY SHIMMED DURING ASSEMBLY TO MINIMISE FREE PLAY, THEREFORE PUSHRODS SHOULD NOT BE SWITCHED BETWEEN INDIVIDUAL MASTER CYLINDER ASSEMBLIES.



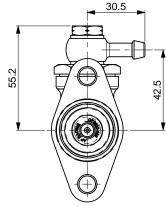
**INLET TYPE 'C'** TO FIT CP4709 TYPE RESEVOIRS THE INLET ADAPTER AND COPPER GASKET ARE TO BE REMOVED. FITTING INSTRUCTIONS SUPPLIED WITH RESEVOIR.

RESEVOIR PART No.	HEIGHT 'H' mm (in)	DIA 'E' mm (in)	VOLUME cm³ (in³)
CP4709-10	198 (7.80")	51 (2.0")	183 (11.1")
CP4709-11	148 (5.83")		123 (7.5")
CP4709-12	108 (4.25")		75 (4.5")

OTHER RESERVOIR OPTIONS AVAILABLE, SEE AP RACING HYDRAULIC ACTUATION CATALOGUE.



INLET TYPE 'A'
SELECT MASTER CYLINDER WITH INLET TYPE 'B', PLUS INLET ADAPTER KIT PART NUMBER CP4623-2.



**INLET TYPE 'D'** SELECT MASTER CYLINDER WITH INLET TYPE 'B', PLUS INLET ADAPTER KIT PART NUMBER CP4623-6.

0 RACING

AP Racing Wheler Road Coventry CV3 4LB

Tel: +44 024 7663 9595 Fax: +44 024 7663 9559

e-mail: sales@apracing.co.uk

© AP Racing Ltd. 2016 e-mail: sales@apracing.co.uk Web site:http://www.apracing.com					
ssue		Alterations	_	Initials	
ssue No.	Date & No.	Particulars	Zone	Ξ	
-	-	SEE SHEET 1 FOR ISSUE INFORMATION.	-	-	G
					F
					E
					D
					С
					В
	LE 1:1	SHEET 3 OF 3	3		1
DRA		C Homeyard			⊬
	ROVED ED FROM (	CP7198-1CD			1

30.0mm STROKE PUSH TYPE MASTER CYLINDER

DRG NO.

CP9093-1CD

12